



# RLMA15

## A15 Incandescent Gravity-Fit Pendant Track Fixture

### Specifications/Features

RLM Track Pendants from ConTech Lighting offer both simplicity and beauty.

Bicycle cable wiring cover keeps cord straight for clean appearance. Available in 2', 4' and 8' lengths. Cord may be field modified for shorter lengths.

Compatible with a wide array of gravity-fit decorative shades. Shades sold separately. A minimum shade height of 6" is recommended to cover the lamp.

Includes track adapter for mounting with a convenient on/off switch and polarity indicator. The track connector is shipped in the carton, but not attached. Requires field connection AFTER the glass is slid onto the gravity-fit socket.

May be also used with LA-18 Mono-Point adapter, CTR618 Line Voltage Recessed Adapter Plate or LIR59875 Odyssey Flexible Track Adapter (each must be ordered separately).

#### Lamp/Electrical

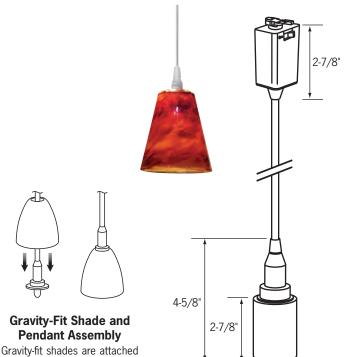
(1) 120V 60W A15 Lamp, E26 Medium Base (max.).Lamps sold separately.Does not require a transformer.

#### Warranty

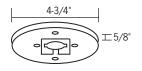
This complete fixture is covered by ConTech's full one (1) year replacement guarantee after date of purchase.

#### Listing

cULus listed for dry locations.



Shown with included track adapter



the socket flange.

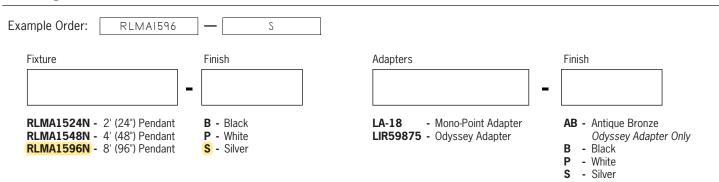
Mono-Point Adapter Mounts 120V Pendant to outlet box. LA-18-(B,P,S)

over the cable and rest on



Odyssey Flexible Track Adapter Connect pendant to Odyssey Flexible Track System. 10 lb. load capacity. LIR59875-(AB,S)

#### **Ordering Information**



Catalog No		

Туре \_\_\_\_\_

Project \_\_\_\_\_