

#### Description

The H5T recessed housing is designed for residential and light commercial applications. H5T features full-frame robust construction, feed through listing, Got Nail! bar hangers, and may support the use of higher wattage lamps. The wide variety of trims available allows a number of different lighting effects to be created with one basic housing. The H5T is designed for use non-insulated ceilings. If insulation is present it must be kept 3" from all sides of the housing. May be retrofit with compatible Halo LED lighting systems.

Catalog #	Туре
Project	
Comments	Date
Prepared by	

### **Specification Features**

#### Housing

- Single wall die-stamped CRS with white powder coat finish
- Housing adjusts in plaster frame to accommodate up to 1-3/8" ceiling thickness

#### **Plaster Frame**

- Galvanized steel construction
- The housing can be removed from plaster frame to provide access to the junction box
- · Plaster frame features include:
  - Patented regressed locking screw positioned for securing hanger bars from below the ceiling
  - Cutouts for easily crimping hanger bars in position
  - Halo name embossed on plaster frame

# **Socket Plate**

- Rigid socket plate adjusts and locks without tools for various lamp sizes
- Socket plate and bracket may be removed when using socket supporting trims
- · Overspray protector included

# Got Nail!™ Bar Hanger Bracket

Bar Hanger Features include:

- Pre-installed nail easily installs installs in regular lumber, engineered lumber and laminated beams
- Safety and guidance system prevents snagging, ensures smooth straight nail penetration and allows bar hangers to be easily removed if necessary
- Automatic leveling flange aligns the housing and lets you hold the housing in place with one hand while driving nails
- Five additional mounting points
- Mounting point on top for hanger

#### wire connection

• Integral T-bar clips snaps onto T-bars - no additional clips required

# q-Channel bars with Pass-N-Thru<sup>™</sup>

- q-Channel bars feature an unique inverted "q" interlocking channel for rigidity and stability
- Pass-N-Thru<sup>™</sup> feature allows bars to cross-over for tool-less shortening in tight spaces less than 12" without removing from the plaster frame.
   Push bars together and flex at score hole break points
- Housing can be positioned at any point within 24" joist span
- Bar hangers may be repositioned 90° on the frame

### Slide-N-Side™ Junction Box

Junction box features include:

- Slide-N-Side™ connectors allow non-metallic sheathed cable for both U.S. and Canada to be installed without tools and without removing knockouts
  - Allows wiring connections to be made outside the junction box
  - Simply insert the cable directly into the trap after connections are made
- accommodates the following standard non-metallic sheathed cable types: (US) #14/2, #14/3, #12/2, #12/3 (Canada) #14/2, #14/3, #12/2
- Positioned to accommodate straight conduit runs
- Seven 1/2" trade size conduit knockouts with true pry-out slots
- cULus Listed 26 in 3 box volume
- Listed for through branch (8) No. 12 AWG branch circuit 90° C conductors through the box

#### **Quick Connect™**

- Three 4-port push-in "Quick Connect" wire nuts included in junction box
- Speed installation and increase reliability
- · No additional wire nuts required
- Simply strip and insert supply wires

#### Socket

- Porcelain socket with nickel plated brass screw shell
- Snaps into trim for consistent lamp positioning
- Shipping insert protects socket from overspray

# **Thermal Protector**

Self resetting thermal protector deactivates fixture if overheating occurs due to improper lamping or misapplied insulation

### **Trims**

Halo Fit-All concept offers multiple trim options in a variety of design styles, and functional beam distributions to control beam angle and lumen delivery in accommodating various lamp types including Halogen, CFL and LED

## Compliance

- cULus Listed 1598 luminaire
- cULus Listed for feed through
- cULus Listed for damp location
- cULus Listed for wet location, covered ceiling, with select trims
- IP rated (Improper Lamp)
- RoHS compliant

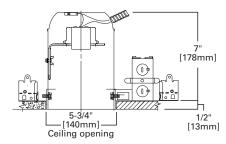


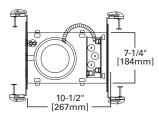


# H<sub>5</sub>T

5" Non-IC, New Construction Housing, 120V

## **Dimensions**





## **Special Features**

Got Nail!™ bar hangers q-Channel bars with Pass-N-Thru™ Slide-N-Side™ junction box Quick Connect™ push wire nuts



### Ordering Information

Sample Number: H5T 5110WB

Order housing, trim and lamp (by others) separately for a complete luminaire.

H5T = 5" Non-IC, New Construction Housing, 120V

#### **Trims**

### Reflectors



5020 PAR Reflector OD: 6-3/8" [162mm]

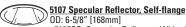
**5020P**=White Reflector, White Trim 5020H=Haze Reflector, White Trim 5020SC=Clear Specular Reflector, White Trim 5020BL=Black Specular Reflector, White Trim 5020SN=Satin Nickel Reflector, Satin Nickel Trim

**5020TBZ**=Tuscan Bronze Reflector, Tuscan Bronze Trim



5021 Full Reflector OD: 6-3/8" [162mm]

5021H=Haze Reflector, White Trim 502SC=Clear Specular Reflector, White Trim 5021SN=Satin Nickel Reflector, Satin Nickel Trim 5021TBZ=Tuscan Bronze Reflector, Tuscan Bronze Trim



OD: 6-5/8" [168mm] 5107SC=Specular Reflector, White Self-flange



5120 Full Cone Reflector, Self-flange

DD: 6-5/8" [168mm]
5120WH=White Reflector, White Self-flange 5120SN=Satin Nickel Reflector, Satin Nickel Self-flange 5120TBZ=Tuscan Bronze Reflector, Tuscan Bronze Self-flange

#### **Baffles**



5001 PAR Metal Baffle Splay

OD: 6-3/8" [156mm] 5001P=White Baffle, White Trim 5001MB=Black Baffle, White Trim 5001SN=Satin Nickel Baffle, Satin Nickel Trim 5001TBZ=Tuscan Bronze Baffle, Tuscan Bronze Trim



5010 PAR Metal Step Baffle

OD: 6-3/8" [156mm] 5010W=White Baffle, White Trim 5010=Black Baffle, White Trim



5012 High Coilex® Baffle

OD: 6-3/8" [166mm] 5012W=White Baffle, White Trim 5012P=Black Baffle, White Trim



5016 Coilex® Baffle with Reflector OD: 6-3/8" [162mm]

5016W=White Baffle, White Trim 5016P=Black Baffle, White Trim



5102 Tapered Metal Baffle, Self-flange

OD: 6-5/8" [168mm] 5102WB=White Baffle, White Self-flange 5102BB=Black Baffle, White Self-flange



5109 Coilex® Tapered Baffle, Self-flange

OD: 6-5/8" [168mm] 5109WB=White Plastic Straight Coilex Baffle, White Self-flange

5109BB=Black Plastic Straight Coilex Baffle, White Self-flange

5109BKBB=Black Plastic Straight Coilex Baffle, Black Self-flange



5110 Perftex™ Baffle, Self-flange

OD: 6-5/8" [168mm]
5110WB=White Perftex Baffle,
White Self-flange 5110WB=Black Perftex Baffle, White Self-flange 5110BKBB=Black Perftex Baffle,



5125 Full Cone Baffle, Self-flanged

OD: 6-5/8" [168mm] **5125WB**=White Baffle, White Self-flange 5125BB=White Baffle, Black Self-flange 5125BKBB=Black Baffle, Black Self-flange

Black Self-flange

# Adjustable - Eyeballs & Gimbals



5060 Adjustable Gimbal 20° Tilt, Self-flange

OD: 6-3/8" [162mm]

5060P=White Gimbal, White Trim



5070 Adjustable Eyeball 30° Tilt, Self-flange OD: 6-3/8" [162mm]

5070P=White Eyeball, White Trim 5070SN=Satin Nickel Eyeball, Satin Nickel Trim 5070TBZ=Tuscan Bronze Eyeball, Tuscan Bronze Trim



5071 Adjustable Eyeball 30° Tilt, Self-flange OD: 6-1/2" [165mm]

5071P=White Eyeball, White Trim



5130 Eyeball 35° Tilt, Self-flange OD: 6-5/8" [168mm]

5130WH=White Eyeball, White Trim



5135 Eyeball 35° Tilt, Self-flange

OD: 6-5/8" [168mm] 5135WH=White Eyeball, White Trim, Selfflanged



5165 Gimbal 35° Tilt, Self-flange

OD: 6-5/8" [168mm] 5165WH=White Gimbal, White Trim 5165BK=Black Gimbal, Black Trim 5165SN=Satin Nickel Gimbal, Satin Nickel Trim 5165TBZ=Tuscan Bronze Gimbal. Tuscan Bronze Trim



5222 Regressed Angle Cut Adjustable Gimbal 30° Tilt, Self-flange OD: 6-5/8" [168mm] 5222WB=White Baffle and Gimbal, White Trim 5222BB=Black Baffle and Gimbal, White Trim 5222SC=Specular Clear Reflector and Gimbal, White Trim 5222H=Haze Reflector and Gimbal, White Trim





5051 Frosted Glass Lens - Showerlight OD: 6-7/16" [164mm]

5051PS=Frosted Glass Lens, White Trim



5054PS=Frosted Glass Dome Lens, White Trim 5054SNS=Frosted Glass Dome Lens,

Satin Nickel Trim 5054TBZS=Frosted Glass Dome Lens, Tuscan Bronze Trim



5150 Low Profile, Frosted Dome Glass Lens,

Self-flange - Showerlight OD: 6-5/8" [168mm]

5150WH=Frost Dome Glass Lens with Reflector, White Plastic Self-flange

5150SN=Frost Dome Glass Lens with Reflector, Satin Nickel Plastic Self-flange

5150TBZ=Frost Dome Glass Lens with Reflector, Tuscan Bronze Plastic Self-flange



5162 Drop Opal Plastic Lens, Self-flange OD: 6-5/8" [168mm]

5162WH=Drop Opal Plastic Lens with Reflector, White Plastic Self-flange



5230 Squircle Frost Glass Lens, Metal Trim, Self-flange - Showerlight OD: 6-7/8" [174mm]

5230AH=Frost Glass Lens, Aluminum Haze Squircle Trim

5230PN=Frost Glass Lens, Polished Nickel Sauircle Trim

5230SN=Frost Glass Lens, Satin Nickel Squircle Trim

5230TBZ=Frost Glass Lens, Tuscan Bronze Squircle Trim



5255 Soft Square, Frost Curve Glass Lens, Self-flange - Showerlight OD: 7-1/4" [183mm]

5255WH=Frost Curve Glass Lens with Reflector, White Plastic Self-flange

**5255SN**=Frost Curve Glass Lens with Reflector, Satin Nickel Plastic Self-flange 5255TBZ=Frost Curve Glass Lens with Reflector.

Tuscan Bronze Plastic Self-flange



5145 Open Wet Location, Shallow Reflector, Self-flange - Showerlight \* OD: 6-5/8" [168mm] 5145WH=White Self-flanged

5145SN=Satin Nickel Self-Flanged 5145TBZ=Tuscan Bronze Self-Flanged Lamp Gasket= (Included)

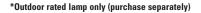


5146 Open Wet Location Full Reflector,

Self-flange - Showerlight \* OD: 6-5/8" [168mm] 5146WH=White Self-flanged 5146SN=Satin Nickel Self-Flanged 5146TBZ=Tuscan Bronze Self-Flanged

Lamp Gasket= (Included)

continued





### **Ordering Information**

Sample Number: H5T 5110WB

Order housing, trim and lamp (by others) separately for a complete luminaire.

H5T = 5" Non-IC, New Construction Housing, 120V

### **Trims**

# Open, Splay & Wall Wash



# 5000 PAR Metal Splay, Self-flange OD: 6-3/8" [162mm]

UD: 6-3/8" [162mm] 5000P=White Splay, White Trim 5000SN=Satin Nickel Splay, Satin Nickel Trim 5000TBZ=Tuscan Bronze Splay, Tuscan Bronze Trim



5030 Wall Wash with Baffle
OD: 6-1/4" [159mm]
5030W=White Eyelid with White Baffle,
White Trim
5175P=White Eyelid with Black Baffle, White Trim



5175 Open, Self-flange OD: 6-5/8" [168mm] 5175WH=White Self-flange 5175SN=Satin Nickel Self-flange 5175TBZ=Tuscan Bronze Self-flange



5176 Open, Self-flange
OD: 6-5/8" [168mm]
5176WH=White Self-flange
5176SN=Satin Nickel Self-flange
5176TBZ=Tuscan Bronze Self-flange



5185 Open Splay, Self-flange
OD: 6-5/8" [168mm]
5185WH=White Self-flange
5185SN=Satin Nickel Self-flange
5185TBZ=Tuscan Bronze Self-flange



5186 Open Splay, Self-flange
OD: 6-5/8" [168mm]
5186WH=White Self-flange
5186SN=Satin Nickel Self-flange
5186TBZ=Tuscan Bronze Self-flange

